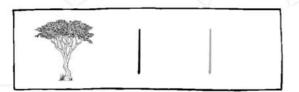


Supplementary Worksheet 30




1. Trace the numbers.

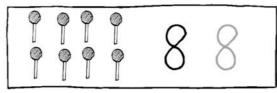





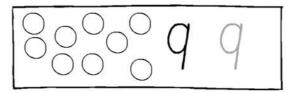





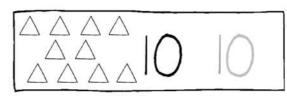












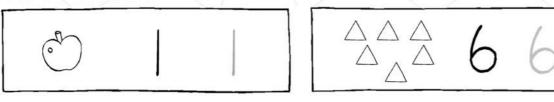
2. Trace.




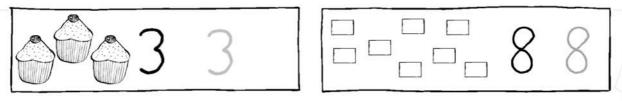
Supplementary Worksheet 31

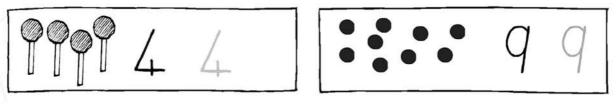


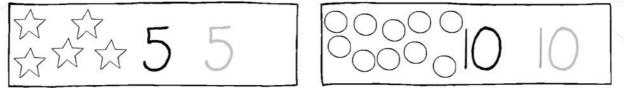
1. Trace the numbers.












2. Trace.



Supplementary Worksheet 32





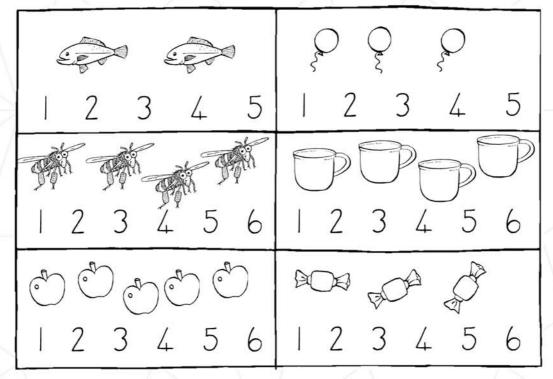


Supplementary Worksheet 33



1. Count and circle the number.

		7	A	, \	35							
		2		3	4	5		2		3	4	5
1	×	X		XX.	**	**				\$\frac{1}{2}		
		2	3	4	5	6	1	2	3	4	5	6
								38	\$ 8	R.	*	**
		2	3	4	5	6		2	3	4	5	6





Supplementary Worksheet 34



1 2 3 4 5 6
2 3 4 5 6
1 2 3 4 5 6
1 2 3 4 5 6
1 2 3 4 5 6
1 2 3 4 5 6
1 2 3 4 5 6




Supplementary Worksheet 35



1. Count and circle the number.

1 2 3 4 5 6	123456				
1 2 3 4 5 6					
1 2 3 4 5 6	123456				




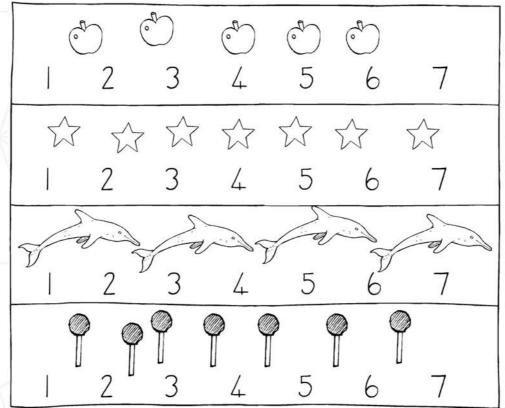


Supplementary Worksheet 36



1. Count and circle the number.








Supplementary Worksheet 37



1. Count and circle the number.

) (
	2	3	4	5	6	7	8
0	\bigcirc	\bigcirc	\bigcirc	\bigcirc	\bigcirc	\bigcirc	\bigcirc
	2	3	4	5	6	7	8
	\triangle		\	\triangle	\triangle	\triangle	
						7	8
	\Rightarrow		\Rightarrow		$\langle \rangle$		$\stackrel{\wedge}{\sim}$
1	2	3	4	5	6	7	8






Supplementary Worksheet 38



Count and write the number.

1 2 3 4 5 6 7 8 9 10





Supplementary Worksheet 39



Count and write the number.

1 2 3 4 5 6 7 8 9 10

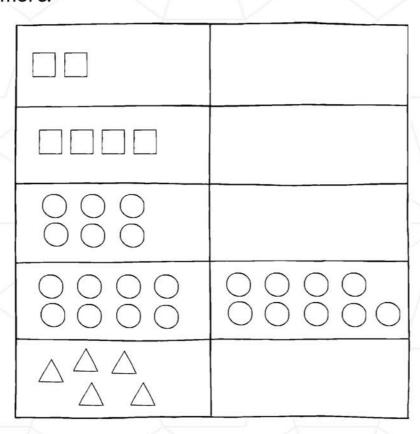
		- X	
	8		
9			
2000			7



Supplementary Worksheet 40



1. Make 1 more.



2. Trace.

